Tilapia rendalli increases phytoplankton biomass of a shallow tropical lake

O incremento da biomassa fitoplanctônica por Tilapia rendalli em um lago raso tropical

Lúcia Helena Sampaio da Silva¹, Marlene Sofia Arcifa², Gian Salazar-Torres¹,

Vera Lúcia de Moraes Huszar¹

¹Departamento de Botânica, Museu Nacional, Universidade Federal do Rio de Janeiro – UFRJ, Quinta da Boa Vista, CEP 20940-040, Rio de Janeiro, RJ, Brazil e-mail: luciahssilva@gmail.com; giann.salazar@gmail.com; vhuszar@gbl.com.br ²Departamento de Biologia, Faculdade de Filosofia, Ciencias e Letras de Ribeirao Preto – FFCLRP, Universidade de São Paulo, CEP 14040-901, Ribeirão Preto, SP, Brazil e-mail: marcifa@usp.br

Abstract: Aim: This study aimed to experimentally test the influence of a planktivorous filter-feeding fish (Tilapia rendalli) on the phytoplankton dynamics of a small and shallow tropical reservoir (Lake Monte Alegre, Brazil). Adults of T. rendalli of this lake feed preferentially on phytoplankton, and we hypothesize that: I) adults of T. rendalli will decrease the phytoplankton biomass and composition through direct herbivory, and II) as it is a eutrophic system, fish would not have strong influence on phytoplankton through nutrient cycling. Methods: To evaluate these different effects on algae, a field experiment was performed in the summer period for 15 days, in mesocosms isolated from the sediment, using a control group (no fish) and a treatment group (with one fish in each mesocosm). Physical and chemical variables and phyto- and zooplankton were evaluated at the start, middle, and end of the experiment. Results: At the end of the experiment, it was observed a significant increase in ammonium concentrations and total phytoplankton biomass, Cyanobacteria and Zygnemaphyceae and all size classes except class II (20-30 µm) in the treatment group (with fish). The biomass increase of the potentially toxic cyanobacterium Cylindrospermospsis raciborskii was also observed in the fish treatment at the end of the experimental period. Conclusion: This study did not support both initial hypotheses. It supports the assertion that in tropical water bodies, with similar characteristics to the environment studied, planktivorous filter-feeding fish, such as T. rendalli, are not effective in reducing phytoplankton biomass through direct grazing, even when phytoplankton is one of their main food items. T. rendalli can contribute to the increase of phytoplankton biomass and can promote or increase the eutrophication of aquatic systems.

Keywords: mesocosm experiment, exotic omnivorous fish, direct grazing, nutrient increase.

Resumo: Objetivos: Este estudo visou testar experimentalmente a influência de um peixe planctófago filtrador (*Tilapia rendalli*) sobre a dinâmica fitoplanctônica de um reservatório tropical pequeno e raso (Lago Monte Alegre, Brasil). Adultos de T. rendalli deste lago alimentam-se preferencialmente de fitoplâncton e nossas hipóteses são: I) adultos de T. rendalli reduziriam a biomassa e composição do fitoplâncton através da herbivoria direta, e II) como este é um sistema eutrófico, o peixe poderia não ter grande influência sobre o fitoplâncton através da ciclagem de nutrientes. Métodos: para avaliar esses diferentes efeitos sobre as algas, um experimento de campo foi feito no período de verão durante 15 dias em mesocosmos isolados do sedimento, usando um grupo controle (sem peixe) e um grupo tratamento (com um peixe em cada mesocosmo). As variáveis físicas e químicas e o fito- e zooplâncton foram avaliados no início, meio e fim do experimento. Resultados: No final do experimento, foi observado um incremento significativo nas concentrações de íon amônio, biomassa fitoplanctônica total, de cianobactérias e zignemafíceas e de todas as classes de tamanho, exceto a classe II (20-30 µm) no grupo tratamento (com peixe). Foi observado o incremento da biomassa de uma cianobactéria potencialmente tóxica (Cylindrospermopsis raciborskii) no tratamento com peixe, no final do período experimental. Conclusão: Este estudo não deu suporte às duas hipóteses iniciais. Ele suporta a afirmação de que em corpos de água tropicais, com características semelhantes ao ambiente estudado, peixes planctófagos filtradores, como T. rendalli, não são efetivos na redução da biomassa fitoplanctônica através da herbivoria direta, mesmo sendo o fitoplâncton um dos seus principais itens alimentares. *T. rendalli* pode contribuir para o incremento da biomassa fitoplanctônica e pode promover ou incrementar a eutrofização de sistemas aquáticos.

Palavras-chave: experimento em mesocosmos, peixe onívoro exótico, herbivoria direta, incremento de nutrientes.

1. Introduction

Food web theory states that predators can control species from lower trophic levels and determine changes in the environment productivity. According to this theory, top consumers may indirectly affect the primary producers in food webs due to its effects on intermediate consumers (top-down control; Sarnelle, 1992). The influence of predators on the organisms is not limited to topdown control as they also influence the recycling of nutrients, a bottom-up control (Carpenter et al., 1992; Vanni, 1996; Schindler et al., 1996). Thus, planktivorous fish may have a direct effect on phytoplankton through direct grazing or indirectly through selective predation on zooplankton and nutrient cycling (Carpenter et al., 1992; Starling, 1993a, b; Vanni and Layne, 1997; Attayde and Hansson, 1999, 2001a; Jeppesen et al., 2002; Scheffer, 2004). Under experimental conditions, it was observed that nutrient cycling (phosphorus) by planktivorous (Vanni and Layne, 1997; Attayde and Hansson, 1999) and omnivorous fish (Starling et al., 2002) could affect phytoplankton community structure. However, the relative importance of direct and indirect mechanisms for phytoplankton dynamics remains unclear (Attayde and Hansson, 2001a, b; Figueredo and Giani, 2005; Attayde et al., 2010).

The intensity of the effects of planktivorous fish on trophic cascade also depends on the trophic status of lakes (Brett and Goldman, 1997; Pace et al., 1999). Studies have shown that the importance of nutrient excretion by planktivorous fish is higher in oligotrophic systems, and can be an important mechanism for controlling phytoplankton when herbivorous zooplankton is found in small densities (Vanni and Layne, 1997; Schaus and Vanni, 2000; Jeppesen et al., 2002). In eutrophic lakes, phytoplankton is less limited by nutrients and the top-down control by fish predation on zooplankton may be the major driver for this community, especially when phytoplankton is not dominated by cyanobacteria (Attayde and Hansson, 2001a). However, top-down control is more important when visual predator fish are abundant, and can

consume efficiently large zooplankton, allowing an increase of phytoplankton biomass (Lazzaro et al., 1992; Starling, 1993a, b).

It has been proposed that in tropical lakes and reservoirs, especially in the shallow eutrophic ones, the regulatory effects of interactions fish/ zooplankton on phytoplankton would be less important than the observed in the temperate zone (Schiemer, 1996). Zooplanktivorous fish in the tropics can exert a higher predation pressure on *Chaoborus* than on the typical small zooplanton species, with indirect influence on the zooplankton (Lewis, 1996). Furthermore, tropical and subtropical lakes are often dominated by omnivorous species (Jeppesen et al., 2005), not always efficient in controlling phytoplankton.

Temporal variations in the phytoplankton biomass of southeastern Brazilian lakes and reservoirs have been linked mainly to climatic influences (dry and rainy seasons) (Arcifa et al., 1998; Marinho and Huszar, 2002; Soares et al., 2008). Several studies have also investigated the applicability of the top-down control on tropical and subtropical freshwater ecosystems (Arcifa et al., 1986; Northcote et al., 1990; Starling and Rocha, 1990; Starling, 1993b; Figueredo and Giani, 2005; Attayde et al., 2007; Rondel et al., 2008; Menezes et al., 2010), and a recent review compares the differences between (sub)tropical and temperate systems regarding biomanipulation techniques (Jeppesen et al., 2012).

In this study, we assessed the influence of *Tilapia rendalli* on phytoplankton community in a tropical lake. Our main hypotheses are: I) adult *Tilapia rendalli* will decrease the phytoplankton biomass and composition through direct herbivory (topdown control), because phytoplankton is one of its main food items, and II) as the lake is eutrophic, fish would not influence phytoplankton through nutrient recycling (bottom-up control). This study aimed to assess the influence in experiments, of a planktivorous filter-feeding fish (*Tilapia rendalli*) on the phytoplankton dynamics in a small tropical eutrophic lake.

2. Material and methods

2.1. Study area

The Lake Monte Alegre is located in Ribeirão Preto, São Paulo State, Brazil (21° 10' 04"S, 47° 51' 28"W) at 500 m of altitude and resulted from the impoundment of the Laureano Creek, in 1942, which belongs to the Pardo River basin. This lake is located in the tropical region with two defined seasons: cool-dry season (May-September) and warm-wet season (October-April) (Arcifa et al., 1990). It is small, shallow (area 7 ha, Z max. = 5 m, Z mean= 2.9 m), eutrophic (Silva, 1995), and warm discontinuous polymictic lake, with more stable stratification in the warm season. The thermal stratification leads to chemical stratification and dissolved oxygen depletion at the bottom (Arcifa et al., 1990). These features plus a small drainage basin, low runoff inputs and anthropogenic interference, suggest that the ecosystem dynamics is primarily controlled by internal interactions of their biotic and abiotic variables.

Long-term dataset on the phytoplankton seasonal dynamics in the lake showed that the nanoplankton (2-20 µm) was numerically dominant, whereas the microplankton (>20-200 µm) predominated in biomass. Zooplankton was composed of relatively large cladoceran species (Daphnia gessneri and Daphnia ambigua, max. length 1.17 and 0.90 mm, respectively), intermediate-sized species (Diaphanosoma birgei and Ceriodaphnia richardi, max. length 0.60 and 0.80 mm, respectively), and small species (Bosmina tubicen and Ceriodaphnia cornuta, both with max. length of ca. 0.40 mm). Predation by fish on zooplankton is low, since it represents a small proportion (1.8%) of the diet of the fish fauna, which is mostly distributed in the littoral zone (Arcifa and Meschiatti, 1993; Meschiatti and Arcifa, 2002). The only planktivorous fish in the Lake Monte Alegre is the adult Tilapia rendalli (Perciformes-Cichlidae), a filter-feeder that consumes more phytoplankton than zooplankton (Arcifa and Meschiatti, 1993, 1996). It was introduced from Africa, where it is, generally, a leaf chopper and a macrophage (Zengeya and Marshall, 2007; Zengeya et al., 2011). However, the scarcity of macrophytes in the lake may have led to change in the diet of this species.

2.2. Experimental design

The experiment was performed during the summer period (11 to 25 January 1999), when the lake presented a higher phytoplankton biomass (Arcifa et al., 1998). Six mesocosms made of atoxic plastic cylinders (0.3 mm thick) connected to aluminum frames (Arcifa and Guagnoni, 2003) were set in the lake. Each mesocosm was 2.5 m high, with a diameter of 1.3 m, holding a volume of 2.5 m³. Six units (3 replicates per treatment) were distributed in the selected area of the lake, in a systematic way, according to Hurlbert (1984), for avoiding pseudoreplication. They were closed at the bottom and opened to the atmosphere and covered with a 3 mm meshed net in order to prevent the entrance of other organisms (e.g. fish and birds).

The field experiment consisted of two treatments, with three replicates each: 1. Treatment A (with fish) contained total phytoplankton, total zooplankton and fish (one adult Tilapia rendalli collected in the Lake Monte Alegre, ~ 30-31 cm of standard length); 2. Treatment B (no fish) contained phytoplankton + zooplankton < 60 µm, and was filled with the lake water filtered through a 60 µm mesh net (Arcifa and Guagnoni, 2003), which retained 80% of the zooplankton, but did not alter substantially the phytoplankton community. The largest and most efficient zooplankton was removed in treatment B to compare phytoplankton biomass without loss through herbivory. Thus, Treatment A contained total phytoplankton, total zooplankton and fish, and Treatment B (control group) contained phytoplankton and a few species of rotifers in low abundance (Figure 1).

2.3. Sampling data

For phyto- and zooplankton analyses, samples were taken in the whole water column of the mesocosms with a pump (Jabsco ITT Ind., USA, Model 34600-0000), that delivered 30 L min⁻¹.

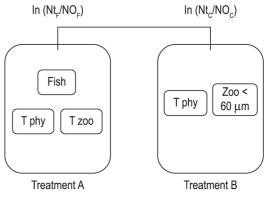


Figure 1. Experimental design. Treatment A (with fish), Treatment B (control, no fish), T phy = total phytoplankton, T zoo= total zooplankton, zoo < 60 μ m= zooplankton < 60 μ m, Nt_F= biovolume in t days in treatment A, N0_F = initial biovolume in treatment A, Nt_C= biovolume in t days in treatment B, N0c = initial biovolume in treatment B.

Physical and chemical variables, such as water transparency (Secchi disc), dissolved oxygen, water temperature (Yellow Springs Inc. 95), pH (YSI 60) and electric conductivity at 25°C (YSI 30), were measured at the start, middle, and end of the experiment (1, 9 and 15 days). To assess the concentrations of dissolved nutrients that could be potentially limiting for phytoplankton, samples were collected on days 1, 9 and 15.

Phytoplankton samples were fixed with modified Lugol solution (Vollenweider, 1974). The water collected for zooplankton quantification was filtered through a 60 μ m meshed net and fixed according to Haney and Hall (1973).

2.4. Sample analysis

The water samples collected from the enclosures were filtered through a 0.45 μ m glass fiber filters and analyzed according to Mackereth et al. (1978) for nitrate, and Golterman et al. (1978) for ammonium and orthophosphate.

Dark enhancement of carbon fixation by ammonium addition, referred as ammonium enhancement response (AER), was used as a physiological indicator of N limitation of phytoplankton in enclosures (Vanni and Layne, 1997), a value > 1 indicating N limitation. AER was evaluated at the start and end of the experiment.

Phytoplankton populations were enumerated in random fields (Uhelinger, 1964), according to the settling method (Utermöhl, 1958), using an inverted microscope Zeiss, model Axiovert 10 at 400x. The units (cells, colonies and filaments) were counted to attain at least 100 specimens of the most frequent species (p<0.05; Lund et al., 1958).

Quantitative analyses of zooplankton were conducted on replicated sub-samples obtained with Stempel pipettes of 1, 2.5 or 5 mL. A minimum of 60 individuals was enumerated in each subsample, maintaining the coefficient of variation <20%, as recommended by McCauley (1984). For low population densities, the whole water sample was quantified. The sub-samples were placed on a gridded Petri dish and counted under a stereomicroscope Wild M5.

2.5. Data analysis

The euphotic zone (Z_{eu}) was calculated as 2.7 times the depth of the Secchi disc, according to Cole (1994). Phytoplankton biovolume was calculated as an estimate of phytoplankton biomass based on the volume of each organism, using geometric models (Hillebrand et al., 1999).

Average calculation of different taxa was performed by multiplying the density of each species by the average body volume, considering the average size of about 25 individuals of each species. Specific biomass was expressed in mg (fresh weight) L⁻¹ (Edler, 1979), assuming a specific density of phytoplankton cells of 1 g cm⁻¹.

Phytoplankton was grouped into major taxonomic groups: Cyanobacteria, Bacillariophyceae, Zygnemaphyceae, Chlorophyceae and others (Cryptophyceae + Chrysophyceae + Xantophyceae + Euglenophyceae + Dinophyceae), and into size classes (<20, 20-30, 30-60, >60 μ m). Zooplankton was grouped into major taxonomic groups (Rotifera, Copepoda and Cladocera). For taxonomic determination of the principal algae groups, Hoeck et al. (1993) and Komárek and Anagnostidis (1996, 2005) were used.

To evaluate the effects of fish on the plankton, net changes were applied:

 $ln(Nt_F/N0_F)$ = net change in Treatment group (A - with fish)

 $ln(Nt_{c}/N0_{c})$ = net change in Control group (B - no fish)

Where,

 Nt_F = biovolume in t days of Treatment group (A - with fish)

 NO_{F} = initial biovolume in Treatment group (A - with fish)

 Nt_{C} = biovolume in t days of Control group (B - no fish)

 $N0_{c}$ = initial biovolume in Control group (B - no fish)

t = duration of the experiment (15 days)

The effect of fish on phytoplankton was assessed by the differences between the ratios (net change) in algal biovolume recorded in the middle and the end of the experiment in relation to the initial date, in the enclosures of the control group (B- no fish) [ln (Nt_c/N0_c] and the treatment group (Awith fish) [ln (Nt_F/N0_F)] (Osenberg et al., 1997) (Figure 1). The ratios of abundances (Nt/N0) were log transformed to stabilize variances as well as for providing a symmetrical scale. The Student *t* test was used to test differences between treatment effects on the net changes in algal biovolume (Attayde and Hansson, 2001a), and on zooplankton.

To test differences for each physical, chemical and nutrient variables on different sampling dates between the two treatments, we used the Student t test and when significant differences were found, the Tukey test was used or the nonparametric Mann-Whitney test when the Student t test assumptions were violated. All data were log transformed. Statistical analyses were performed in SigmaPlot 11.0, at the significance level of p<0.05.

3. Results

3.1. Physical and chemical variables

Significant differences in water transparency were observed from the middle of the experiment, being lower in the treatment A (with fish) (p < 0.001; Table 1). Average electrical conductivity was not significantly different between the treatments. Similar pH values were observed in both treatments, averaging 7.5 and 7.4 in the treatments A and B, respectively, without significant differences between them throughout the study period. There were no significant differences in dissolved oxygen (DO) concentrations between the treatments, values ranging from a minimum of 5.9 to a maximum of 9.5 mg L⁻¹ (Table 1).

Significantly higher concentrations of ammonium $(N-NH_4^+)$ were observed from day 9 to the end of the study period, with high concentrations in the treatment A (with fish) (mean values of 659.3 to 929 µg L⁻¹; Table 1).

Orthophosphate (P-PO₄³⁻) and nitrate (N-NO₃⁻) concentrations showed no significant differences between the treatments throughout the experiment (Table 1). Despite high concentrations of dissolved nutrients, ammonium enhancement response (AER), indicated N limitation in both treatments (mean > 1.0), with no significant differences between them (Table 1).

3.2. Phytoplankton

Total phytoplankton biomass was statistically similar between treatments, at the start of the experiment (p>0,05), with mean values varying from 8.1 to 8.9 mg L⁻¹. The phytoplankton was initially composed of chlorophyceans (31%), zygnemaphyceans (23%), cyanobacteria (11%), diatoms (6%) and others (29%) in both treatments (Figure 2). Until day 15, the total phytoplankton biomass increased during the course of the experiment, reaching a higher value in the

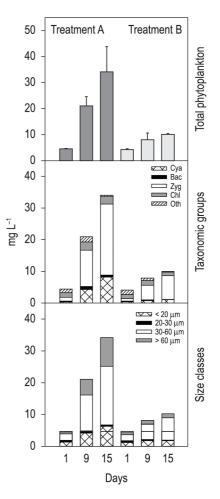


Figure 2. Mean and standard deviation of the total phytoplankton biomass, taxonomic groups and size classes in the mesocosms on day 1 (start), 9 (middle) and 15 (end of the experiment). Treatment group (A= with fish), Control group (treatment B= no fish), Cya=Cyanobacteria, Bac=Bacillariophyceae (diatoms), Zyg=Zygnemaphyceae, Chl=Chlorophyceae, Oth=Others and size classes <20, 20-30, 30-60, >60 μm.

Table 1. Mean values of the physical and chemical variables in the mesocosms with fish (Treatment A) and fish free (Treatment B).

(
Days	Treat	Trans (m)	Temp (°C)	рН	DO (mg L⁻¹)	N-NH₄⁺ (µg L⁻¹)	N-NO₃ ⁻ (µg L ⁻¹)	P-PO₄³− (µg L⁻¹)	NL (AER)
01	А	1.5 (a)	27.9 (a)	7.3 (a)	7.2 (a)	659.3 (a)	103.3 (a)	126.7 (a)	2.8 (a)
	В	1.6 (a)	27.4 (a)	7.3 (a)	6.9 (a)	671.3 (a)	110.0 (a)	126.0 (a)	3.8 (a)
09	А	1.4 (a)	28.2 (a)	7.7 (a)	9.4 (a)	682.0 (a)	105.7 (a)	79.7 (a)	
	В	2.0 (b)	27.9 (a)	7.6 (a)	9.5 (a)	668.3 (b)	103.7 (a)	86.7 (a)	
15	А	1.1 (a)	28.4 (a)	7.7 (a)	5.9 (a)	929.0	96.0 (a)	99.7 (a)	3.8 (a)
	В	1.9 (b)	27.9 (b)	7.3 (a)	6.8 (a)		100.3 (a)	166.7 (a)	5.1 (a)

Different letters (in bold) indicate significant differences (p<0.05). Treat=Treatment; Trans=Transparency; Temp=Temperature; NL=N limitation.

treatment A (with fish), zygnemaphyceans (66%) and cyanobacteria (24%) contributing a larger proportion (Figure 2). In the treatment B (no fish), the composition of the phytoplankton groups also changed, at the end of the experiment, increasing the contribution of zygnemaphyceans (74%), and decreasing that of chlorophyceans (12%). Except the fraction 20-30 μ m, the proportion of the fractions increased in the treatment A, from the start to the end of the experiment. In the treatment B, only the fraction 30-60 μ m increased over time.

The net change of phytoplankton biomass showed significant differences between the two treatments (Table 2). A highest biomass increase occurred on day 9, in the treatment A, for the total phytoplankton (p = 0.007), cyanobacteria (p = <0.015) and all size classes (p = 0.006 to 0.031), except the class II (20-30 µm). On day 15, a similar tendency remained for the same phytoplankton attributes, except a significant increase of zygnemaphyceans in the fish mesocosm (p = 0.001).

3.3. Zooplankton

At the start of the experiment, the zooplankton community in the treatment A (with fish) was mostly composed of rotifers (92.6%), and a smaller proportion of copepods (7.32%) and cladocerans (0.04%; Figure 3). To compare phytoplankton biomass without loss through herbivory, the largest and most efficient zooplankton in controlling phytoplankton was removed in treatment B (no fish) and rotifers were virtually the only group (99%). As expected, zooplankton densities were always larger in the treatment A, varying from 1851 to 5286 ind L^{-1} . The densities ranged from 366 to 796 ind L^{-1} , in the treatment B. Rotifers were the dominant group throughout the study period in both treatments. The net-change evaluation applied to total zooplankton and rotifers, showed differences only on day 15, when a significant increase of the total zooplankton occurred in the fish mesocosm (Table 3).

4. Discussion

Our experiment showed a greater influence of nutrient excretion by the fish than grazing on the phytoplankton, supporting a phytoplankton biomass significantly higher in the treatment with fish. Thus, our results do not support the first hypothesis of this study, which assumed that the omnivorous - planktivorous fish, *Tilapia rendalli*, would control the phytoplankton through direct herbivory. Likewise, our results do not support the second hypothesis, that there would be no increase in phytoplankton biomass owing to fish excretion in a eutrophic lake.

Table 2. Mean and standard deviation (SD) of the net changes in phytoplankton biomass of the major groups and size classes in the mesocosms, on days 9 and 15 of the experiment, and the *t* test results for differences of net changes between the treatment A (fish+) and the treatment B (fish-) (p<0.05). Significant values are in bold.

		Mesocosms			
	Mean (no fish)	SD	Mean (with fish)	SD	р
Day 9					
Total phytoplankton	0.61	0.23	1.52	0.20	0.007
Cyanobacteria	0.34	0.84	2.35	0.18	0.015
Zygnemaphyceae	1.73	0.40	0.89	2.43	0.587
Chlorophyceae	0.16	0.49	0.76	0.60	0.251
Bacillariophyceae	0.29	0.29	0.90	0.39	0.096
Size class I (<20 µm)	0.34	0.28	1.17	0.13	0.010
Size class II (<20-30 µm)	-0.34	1.11	0.26	0.06	0.405
Size class III (30-60 µm)	0.92	0.26	1.71	0.33	0.031
Size class IV (>60 µm)	0.49	0.49	1.98	0.06	0.006
Day 15					
Total phytoplankton	0.87	0.09	1.99	0.31	0.004
Cyanobacteria	0.83	0.04	2.93	0.86	0.014
Zygnemaphyceae	2.24	0.10	2.92	0.11	0.001
Chlorophyceae	-0.13	0.61	0.49	0.92	0.390
Bacillariophyceae	-0.66	0.80	0.28	0.70	0.199
Size class I (<20 µm)	0.38	0.28	1.17	0.13	0.012
Size class II (<20-30 µm)	-1.40	1.12	-0.36	0.79	0.259
Size class III (30-60 µm)	1.32	0.17	2.19	0.34	0.016
Size class IV (>60 µm)	0.75	0.15	2.53	0.77	0.017

Table 3. Mean and standard deviation (SD) of the net changes in zooplankton density of the major groups in the mesocosms, on days 9 and 15 of the experiment, and the *t* test results for differences of net changes between the treatment A (fish+) and the treatment B (fish-) (p<0.05); n.a = not assessed.

		Mesocosms			
	Mean (no fish)	SD	Mean (with fish)	SD	Р
Day 9					
Total zooplankton	0.31	0.78	-0.24	0.54	0.372
Rotifers	0.27	0.74	-0.26	0.62	0.395
Copepods	n.a	n.a	n.a	n.a	n.a
Cladocerans	n.a	n.a	n.a	n.a	n.a
Day 15					
Total zooplankton	0.41	0.07	0.81	0.24	0.050
Rotifers	0.35	0.02	0.76	0.32	0.096
Copepods	n.a	n.a	n.a	n.a	n.a
Cladocerans	n.a	n.a	n.a	n.a	n.a

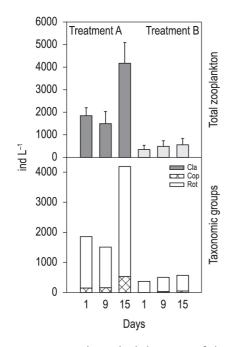


Figure 3. Mean and standard deviation of the total zooplankton density and taxonomic groups in the mesocosms on day 1 (start), 9 (middle) and 15 (end of the experiment). Cla=cladocerans, Cop=copepods, and Rot=rotifers. Treatment A (with fish), treatment B (no fish).

Despite the indication of nutrient limitation through physiological indicator, high concentrations of dissolved nutrients were observed, above the values considered as limiting to phytoplankton growth (DIN >100 μ g L⁻¹, Reynolds, 2006; SRP >10 μ g L⁻¹, SAS, 1989). The indication of nutrient limitation at the end of the experiment may have occurred by the rapid and high phytoplankton growth, in the treatment with fish, exceeding the nutrient carrying capacities.

The opportunism of the exotic cichlid species *T. rendalli*, used in our experiment, was expressed

by a change from a macrophagous diet in Africa to planktivory in the Lake Monte Alegre, leading adult individuals to inhabit the limnetic zone (Arcifa and Meschiatti, 1993, 1996). This species can filter and ingest algae varying from 2 to 200 μ m in length in the lake, apparently without selection, but selects zooplanktonic prey with lower escape ability, which are commonly smaller species (Arcifa and Meschiatti, 1996). These facts indicate that it is a filter-feeder in this lake, since it was able to switch from a particulate to a filter-feeding behavior in other experiments (Lazzaro, 1991).

Filtration rates of *T. rendalli*, from Lake Monte Alegre, measured experimentally in the laboratory, ranged from $0.09 \pm 0.6.10^6$ to $1.66 \pm 0.83.10^6$ algae/g wet fish/h (A. J. Meschiatti, unpublished data). Based on the experimental data, an approximate estimate of algae consumption by *Tilapia rendalli* in the treatment with fish indicated a loss of about 20% of the total algae at the end of the experiment. However, the direct grazing on phytoplankton and a 20% loss, theoretically imposed by tilapia, was not effective in controlling its biomass as has also been shown for the primary productivity (Feresin et al., 2010).

In addition, zooplankton, represented mainly by small rotifers, was unable to control the phytoplankton biomass, despite the high densities in the treatment with fish (*ca.* 4000 ind L^{-1}). As the phytoplankton was probably mostly affected by nutrient excretion by fish, it is likely that the algae composition in the presence of fish was related to their ability to use nutrients or to take advantage of other abiotic factors, prevailing in the experiment.

Cylindrospermopsis raciborskii, the main representative of the Cyanobacteria, which increased in the treatment with fish, is a species that can grow in nutrient-limited environments (O'Neil et al.,

2012), and develops blooms in eutrophic systems with high pH. It has also physiological adaptations to grow in low light intensities (Shafik et al., 1997), showing high absorption capacity of phosphate and ammonium (Padisák, 1997). Moreover, it has been observed that in lakes with high fish biomass, Cyanobacteria may be favored by fish excretion (Starling and Lazzaro, 1997; Attayde and Hansson, 2001b). This may be related, among other factors, to the increase in pH, providing competitive advantage for Cyanobacteria (Caraco and Miller, 1998). The increase of Zygnemaphyceae, might be explained by its size and/or inadequate forms for consumption by zooplankton which also showed an increase the treatment with fish. Furthermore, this group consists of species that can tolerate moderate light intensity (Reynolds et al., 2002), characteristic observed primarily in the treatment with fish.

In summary, our experimental study showed that nutrient excretion by the exotic cichlid species, T. rendalli, surpassed herbivory, indicating that the use of this omnivorous-planktivorous species for biomanipulation purposes is inappropriate. Biomanipulation in this tropical lake, hypothetically adopting it as an example for phytoplankton control, could be hampered by several features: I) the fish species in the lake consume a low amount of plankton (Arcifa and Meschiatti, 1993), and II) their predominant littoral distribution (Arcifa and Meschiatti, 1993; Meschiatti and Arcifa, 2002), segregate them from the pelagic plankton. These two aspects indicate that the fish fauna of this lake would be not only unable to control the phyto- and zooplankton, but also contribute with nutrients to enhance phytoplankton productivity.

5. Final remarks

The possibility of direct control of phytoplankton by omnivorous filter-feeders through grazing is not always supported by data. Some studies actually showed a decrease in total phytoplankton biomass (Zhang et al., 2006; Menezes et al., 2010), whereas others report enhanced biomass (Figueredo and Giani, 2005; this study) or no influence (Attayde et al., 2007; Okun et al., 2008; Rondel et al., 2008). Unlike T. rendalli, the exotic Oreochromis niloticus, the Nile tilapia, is a planktivore or herbivore/detritivore in African water bodies (Zengeya et al., 2011). Despite its planktivorous habit and ingestion of Cyanobacteria (Turker et al., 2003; Zengeya et al., 2011; Salazar-Torres, 2012), the control of phytoplankton by this species may be null to effective (Figueredo and Giani, 2005; Rondel et al., 2008; Menezes et al., 2010; Salazar-Torres, 2012).

A question remains, therefore, on the applicability of biomanipulation techniques developed in higher latitudes to (sub)tropical water bodies. Numerous studies in temperate lakes where a more linear trophic chain prevails - piscivorous fish – planktivorous fish – zooplankton – phytoplankton – revealed the possibility of controlling phytoplankton through the trophic cascade effect (reviews by Lazzaro, 1997 and Jeppesen et al., 2007). However, a recent revision (Jeppesen et al., 2012) showed not so promising results of the biomanipulation technique in some temperate lakes, in the long term.

In tropical and subtropical water bodies it is advisable to deepen the knowledge on the food web and overall interactions before any mitigation policy is implemented. For instance, stocking tropical lakes with native piscivorous fish for biomanipulation purposes, would be adequate only in some of the water bodies. As an example, the use of the widespread South American piscivorous fish, Hoplias malabaricus, to reduce planktivorous fish was effective in experiments in a subtropical Uruguayan lake (Mazzeo et al., 2010), and probably may work in this lake owing to the fact that both piscivorous and omnivorous-planktivorous fish are littoral dwellers. However, it would be unsuitable for most low latitude lakes, where juveniles and small fish species, living in the littoral, are usually omnivores. Piscivory enhancement in tropical water bodies, besides being a useless technique due to the lack of a linear food chain, can be harmful if misapplied. For instance, cichlid species of the genus Cichla, from the Amazonian region, are able to extinguish native fish populations (Arcifa and Meschiatti, 1993; Pinto-Coelho et al., 2008; Menezes et al., 2012), having only a weak cascade control on plankton (Menezes et al., 2012).

The occurrence of native particulate planktivorous fish, such as the predominantly neotropical characids *Astyanax bimaculatus* (current name *A. altiparanae*) and *A. fasciatus* in a tropical water body, affected the phytoplankton in mesocosms, through the trophic cascade effect (Arcifa et al., 1986). However, that was an exceptional situation as both species are omnivores and not planktivores in most water bodies. Furthermore, the predominance of omnivorous fish in tropical and subtropical lakes (Lazzaro, 1997; Jeppesen et al., 2007; González-Bergonzoni et al., 2012) might lead to the direct exploitation of phytoplankton by fish (Starling, 1993a, b; Arcifa and Meschiatti, 1996; Komárková, 1998; Salazar-Torres, 2012), undoing the cascade effect. Several exotic and native omnivorous-planktivorous fish are filter-feeders, whose selectivity on zooplankton is driven toward prey with lower escape ability and not necessarily on larger prey (Arcifa and Meschiatti, 1996), despite some exceptions (Okun et al., 2008). In addition, young stages or small fish species, which could potentially feed on zooplankton, are often distributed in the littoral zone in tropical and subtropical systems (Arcifa and Northcote, 1997; Meschiatti and Arcifa, 2002; Agostinho et al., 2003; Teixeira-de Mello et al., 2009), and, therefore, spatially segregated from the pelagic zooplankton.

Acknowledgments

This study was supported by a research grant to MSA (process 97/10407-6) from the São Paulo State Foundation for Research Support (FAPESP), and grants from the National Council of Research and Development (CNPq), Brazil. We are thankful to W. Guagnoni for designing and constructing the mesocosm structure and the laboratory staff for help in the field work.

References

- AGOSTINHO, AA., GOMES, LC. and JULIO JUNIOR, HF. 2003. Relação entre macrófitas aquáticas e fauna de peixes. In THOMAZ, SM. and BINI, LM., eds. *Ecologia e manejo de macrófitas aquáticas*. Maringá: EDUEM. p. 261-279.
- ARCIFA, MS. and GUAGNONI, W. 2003. A new model of enclosure for experiments in lentic water. *Acta Limnologica Brasiliensia*, vol. 15, no. 1, p. 75-79.
- ARCIFA, MS. and MESCHIATTI, AJ. 1993. Distribution and feeding ecology of fishes in a Brazilian reservoir: Lake Monte Alegre. *Interciencia*, vol. 18, no. 6, p. 302-313.
- ARCIFA, MS. and MESCHIATTI, AJ. 1996. *Tilapia rendalli* in the Lake Monte Alegre: a case of planktivory. *Acta Limnologica Brasiliensia*, vol. 8, p. 221-229.
- ARCIFA, MS., MESCHIATTI, AJ. and GOMES, EAT. 1990. Thermal regime and stability of a tropical shallow reservoir: Lake Monte Alegre, Brazil. *Revue* d'Hydrobiologie tropicale, vol. 23, p. 271-281.
- ARCIFA, MS. and NORTHCOTE, TG. 1997. Need for holistic approaches in food web experiments and biomanipulation in tropical lakes: A Brazilian reservoir experience. Verhandlungen der Internationalen Vereinigung für Theoretische und Angewandte Limnologie, vol. 26, p. 661-665.
- ARCIFA, MS., NORTHCOTE, TG. and FROEHLICH, O. 1986. Fish-zooplankton interactions and their

effects on water quality of a tropical Brazilian reservoir. *Hydrobiologia*, vol. 139, no. 1, p. 49-58. http://dx.doi.org/10.1007/BF00770241

- ARCIFA, MS., SILVA, LHS. and SILVA, MH. 1998. The planktonic community in a tropical Brazilian reservoir: composition, fluctuation and interactions. *Revista Brasileira de Biologia*, vol. 58, p. 241-254.
- ATTAYDE, JL. and HANSSON, LA. 1999. Effects of nutrient recycling by fish and zooplankton on phytoplankton communities. *Oecologia*, vol. 121, no. 1, p. 47-54. http://dx.doi.org/10.1007/ s004420050906
- ATTAYDE, JL. and HANSSON, LA. 2001a. The relative importance of fish predation and excretion effects on planktonic communities. *Limnology and Oceanography*, vol. 46, no. 5, p. 1001-1012. http:// dx.doi.org/10.4319/lo.2001.46.5.1001
- ATTAYDE, JL. and HANSSON, LA. 2001b. Fishmediated nutrient recycling and the trophic cascade in lakes. *Canadian Journal of Fisheries and Aquatic Sciences*, vol. 58, no. 10, p. 1924-1931. http://dx.doi. org/10.1139/f01-128
- ATTAYDE, JL., OKUN, N., BRASIL, J., MENEZES, R. and MESQUITA, P. 2007. Impactos da introdução da Tilápia do Nilo, *Oreochromis niloticus*, sobre a estrutura trófica dos ecossistemas aquáticos do bioma Caatinga. *Oecologia Brasiliensis*, vol. 11, no. 3, p. 450-461. http://dx.doi.org/10.4257/oeco.2007.1103.13
- ATTAYDE, JL., VAN NES, E., ARAUJO, AIL., CORSO, G. and SCHEFFER, M. 2010. Omnivory by planktivores stabilizes plankton dynamics, but may either promote or reduce algal biomass. *Ecosystems*, vol. 13, p. 885-892.
- BRETT, MT. and GOLDMAN, CR. 1997. Consumer versus resource control in freshwater pelagic food webs. *Science*, vol. 275, no. 5298, p. 384-386. PMid:8994034. http://dx.doi.org/10.1126/ science.275.5298.384
- CARACO, NF. and MILLER, R. 1998. Effects of CO₂ on competition between a cyanobacterium and eukaryotic phytoplankton. *Canadian Journal of Fisheries and Aquatic Sciences*, vol. 55, no. 1, p. 54-62. http://dx.doi.org/10.1139/f97-202
- CARPENTER, SR., COTTINGHAM, KL. and SCHINDLER, DE. 1992. Biotic feedbacks in lake phosphorus cycles. *Trends in Ecology & Evolution*, vol. 7, no. 10, p. 332-336. http://dx.doi. org/10.1016/0169-5347(92)90125-U
- COLE, GA. 1994. *Textbook of Limnology*. Illinois: Waveland Press Inc., Prospect Heights.
- EDLER, L. 1979. Recommendations for marine biological studies in the Baltic Sea, phytoplankton and chlorophyll. Stockholm: National Swedish Environmental Protection Board. (UNESCO. Working Group 11, Baltic Marine Biologists). PMid:295664

- FERESIN, EG., ARCIFA, MS., SILVA, LHS. and ESGUÍCERO, ALH. 2010. Primary productivity of the phytoplankton in a tropical Brazilian shallow lake: experiments in the lake and in mesocosms. *Acta Limnologica Brasiliensia*, vol. 22, no. 4, p. 384-396. http://dx.doi.org/10.4322/actalb.2011.004
- FIGUEREDO, CC. and GIANI, A. 2005. Ecological interactions between Nile tilapia (*Oreochromis niloticus* L.) and the phytoplanktonic community of the Furnas Reservoir (Brazil). *Freshwater Biology*, vol. 50, no. 8, p. 1391-403. http://dx.doi.org/10.1111/ j.1365-2427.2005.01407.x
- GONZÁLEZ-BERGONZONI, I., MEERHOFF, M., DAVIDSON, TA., TEIXEIRA-DE MELLO, F., BAATTRUP-PEDERSEN, A. and JEPPESEN, E. 2012. Meta-analysis shows a consistent and strong latitudinal pattern in fish omnivory across ecosystems. *Ecosystems*, vol. 15, no. 3, p. 492-503. http://dx.doi.org/10.1007/s10021-012-9524-4
- GOLTERMAN, HL., CLYMO, RS. and OHNSTAD, MAM. 1978. *Methods for Physical & Chemical Analysis of Freshwaters*. 2nd ed. Oxford: Blackell Sci. Publ. (IBP Handbook, no. 8).
- HANEY, JF. and HALL, DJ. 1973. Sugar-coated Daphnia: a preservation technique for Cladocera. Limnology and Oceanography, vol. 18, no. 2, p. 331-333. http://dx.doi.org/10.4319/lo.1973.18.2.0331
- HILLEBRAND, H., DÜRSELEN, C., KIRSCHTEL, D., POLLINGHER, U. and ZOHARY, T. 1999. Biovolume calculation for pelagic and benthic microalgae. *Journal of Phycology*, vol. 35, no. 2, p. 403-424. http://dx.doi.org/10.1046/j.1529-8817.1999.3520403.x
- HOECK, C., MANN, DG. and JAHNS, HM. 1993. *Algae: an Introduction to Phycology*. Cambridge: Cambridge University Press.
- HURLBERT, SH. 1984. Pseudoreplication and the design of ecological field experiments. *Ecological Monographs*, vol. 54, no. 2, p. 187-211. http://dx.doi. org/10.2307/1942661
- JEPPESEN, E., JENSEN, JP. and SØNDERGAARD, M. 2002. Response of phytoplankton, zooplankton, and fish to re-oligotrophication: An 11 years study of 23 Danish lakes. *Aquatic Ecosystem Health & Management*, vol. 5, no. 1, p. 31-43. http://dx.doi. org/10.1080/14634980260199945
- JEPPESEN, E., MEERHOFF, M., JAKOBSEN, BA., HANSEN, RS., SØNDERGAARD, M., JENSEN, JP., LAURIDSEN, TL., MAZZEO, N. and BRANCO, CWC. 2007. Restoration of shallow lakes by nutrient control and biomanipulation – the successful strategy varies with lake size and climate. *Hydrobiologia*, vol. 581, no. 1, p. 269-285. http:// dx.doi.org/10.1007/s10750-006-0507-3

- JEPPESEN, E., SØNDERGAARD, M., LAURIDSEN, TL., DAVIDSON, TA., ZHENGWEN, L., MAZZEO, N., TROCHINE, C., ÖZKAN, K., JENSEN, HS., TROLLE, D., STARLING, FLRM., LAZZARO, X., JOHANSSON, LS., BJERRING, R., LIBORIUSSEN, L., LARSEN, SE., LANDKILDEHUS, F., EGEMOSE, S. and MEERHOFF, M. 2012. Biomanipulation as a restoration tool to combat eutrophication: recent advances and future challenges. *Advances in Ecological Research*, vol. 47, p. 411-473. http://dx.doi. org/10.1016/B978-0-12-398315-2.00006-5
- JEPPESEN, E., SØNDERGAARD, M., MAZZEO, N., MEERHOFF, M., BRANCO, C., HUSZAR, VLM. and SCASSO, F. 2005. Lake restoration and biomanipulation in temperate lakes: relevance for subtropical and tropical lakes. In: REDDY, MV., ed. *Tropical Eutrophic lakes: Their restoration management.* Enfield: Science Publishers. p. 331-359.
- KOMÁREK, J. and ANAGNOSTIDIS, K. 1996. Cyanoprokaryota. 1. Chroococcales. In Süβwasserflora von Mitteleuropa 19/1. Stutgart: Gustav Fischer.
- KOMÁREK, J. and ANAGNOSTIDIS, K. 2005. Cyanoprocaryota. 2. Oscillatoriales. In Süβwasserflora von Mittleuropa 19/2. Stutgart: Gustav Fisher.
- KOMÁRKOVÁ, J. 1998. Fish stock as a variable modifying trophic pattern of phytoplankton. *Hydrobiologia*, vol. 369-370, p. 139-152. http:// dx.doi.org/10.1023/A:1017091020475
- LAZZARO, X. 1991. Feeding convergence in South American and African zooplanktivorous cichlids Geophagus brasiliensis and Tilapia rendalli. Environmental Biology of Fishes, vol. 31, no. 3, p. 283-293. http://dx.doi.org/10.1007/BF00000693
- LAZZARO, X. 1997. Do the trophic cascade hypothesis and classical biomanipulation approaches apply to tropical lakes and reservoirs? *Verhandlungen der Internationalen Vereinigung für Theoretische und Angewandte Limnologie*, vol. 26, p. 719-730.
- LAZZARO, X., DRENNER, RW., STEIN, RA. and SMITH, JD. 1992. Planktivores and plankton dynamics: effects of fish biomass and planktivore type. *Canadian Journal of Fisheries and Aquatic Sciences*, vol. 49, no. 7, p. 1466-1473. http://dx.doi. org/10.1139/f92-161
- LEWIS JUNIOR, WM. 1996. Tropical lakes: how latitude makes a difference. In SCHIEMER, E. and BOLAND, KT., eds. *Perspectives in Tropical Limnology*. Amsterdam: SPB Academic Publishing. p. 43-64.
- LUND, JW., KIPLING, C. and LE CREN, ED. 1958. The inverted microscope method of estimating algal numbers and the statistical basis of estimates by counting. *Hydrobiologia*, vol. 11, no. 2, p. 143-170. http://dx.doi.org/10.1007/BF00007865

- MACKERETH, FJH., HERON, J. and TALLING, FJ. 1978. *Water Analysis: Some Revised Methods for Limnologists*. Freshwater Biological Association Scientific Publication. 120 p.
- MARINHO, MM. and HUSZAR, VLM. 2002. Nutrient availability and physical conditions as controlling factors of phytoplankton composition and biomass in a tropical reservoir (Southeastern Brazil). *Archiv für Hydrobiologie*, vol. 153, p. 443-468.
- MAZZEO, N., IGLESIAS, C., TEIXEIRA-DE MELLO, F., BORTHAGARAY, A., FOSALBA, C., BALLABIO, R., LARREA, D., VILCHES, J., GARCÍA, S., PACHECO, JP. and JEPPESEN, E. 2010. Trophic cascade effects of *Hoplias malabaricus* (Characiformes, Erythrinidae) in subtropical lakes food web: a mesocosm approach. *Hydrobiologia*, vol. 644, no. 1, p. 325-335. http://dx.doi.org/10.1007/ s10750-010-0197-8
- MCCAULEY, E. 1984. The estimation of the abundance and biomass of zooplankton in samples. In DOWNING, JA. and RIGLER, FH., eds. *A manual* on methods for the assessment of secondary productivity in freshwater. 2nd. ed. London: Blackwell Scientific Publications. p. 228-265. (IBP Handbook, no. 17).
- MENEZES, RF, ATTAYDE, JL. and VASCONCELOS, FR. 2010. Effects of omnivorous filter-feeding fish and nutrient enrichment on the plankton community and water transparency of a tropical reservoir. *Freshwater Biology*, vol. 55, no. 4, p. 767-79. http:// dx.doi.org/10.1111/j.1365-2427.2009.02319.x
- MENEZES, RF., ATTAYDE, JL., LACEROT, G., KOSTEN, S., COSTA, LS., COIMBRA E SOUSA, L., NES, EH. and JEPPESEN, E. 2012. Lower biodiversity of native fish but only marginally altered plankton biomass in tropical lakes hosting introduced piscivorous *Cichla* cf. ocellaris. Biological Invasions, vol. 14, no. 7, p. 1353-1363. http://dx.doi. org/10.1007/s10530-011-0159-8
- MESCHIATTI, AJ. and ARCIFA, MS. 2002. Early life stages of fish and the relationships with zooplankton in a tropical Brazilian reservoir: Lake Monte Alegre. *Brazilian Journal of Biology*, vol. 62, no. 1, p. 41-50. PMid:12185922. http://dx.doi.org/10.1590/S1519-69842002000100006
- NORTHCOTE, TG., ARCIFA, MS. and MUNRO, KA. 1990. An experimental study of the effects of fish zooplanktivory on the phytoplankton of a Brazilian reservoir. *Hydrobiologia*, vol. 194, no. 1, p. 31-45. http://dx.doi.org/10.1007/BF00012110
- OKUN, N., BRASIL, J., ATTAYDE, JL. and COSTA, I. 2008. Omnivory does not prevent trophic cascate in pelagic food webs. *Freshwater Biology*, vol. 53, p. 129-138.
- O'NEIL, JM., DAVIS, TW., BURFORD, MA. and GOBLER, CJ. 2012. The rise of harmful cyanobacteria blooms: The potential roles of

eutrophication and climate change. *Harmful Algae*, vol. 14, p. 313-334. http://dx.doi.org/10.1016/j. hal.2011.10.027

- OSENBERG, C., SARNELLE, O. and COOPER, S. 1997. Effect size in ecological experiments: The application of biological models in meta-analysis. *American Naturalist*, vol. 150, no. 6, p. 798-812. PMid:18811337. http://dx.doi.org/10.1086/286095
- PACE, M., COLE, J., CARPENTER, S. and KITCHELL, J. 1999. Trophic cascades revealed in diverse ecosystems. *Trends in Ecology & Evolution*, vol. 14, no. 12, p. 483-488. http://dx.doi.org/10.1016/ S0169-5347(99)01723-1
- PADISÁK, J. 1997. Cylindrospermopsis raciborskii (Woloszynnska) Seenayya et Subba Raju, an expanding, highly adaptive cyanobacterium: worldwide distribution and review of its ecology. Archiv für Hydrobiologie, vol. 4, p. 563-593, Supplement 107.
- PINTO-COELHO, RM., BEZERRA-NETO, JF., MIRANDA, F., MOTA, TG., RESCK, R., SANTOS, AM., MAIA-BARBOSA, PM., MELO, NAST., MARQUES, MM., CAMPOS, MO. and BARBOSA, FAR. 2008. The inverted trophic cascade in tropical plankton communities: Impacts of exotic fish in the Middle Rio Doce lake district, Minas Gerais. Brazil. *Brazilian Journal of Biology*, vol. 68, no. 4, p. 1025-1037. PMid:19197473. http://dx.doi. org/10.1590/S1519-69842008000500010
- REYNOLDS, CS. 2006. The Ecology of Phytoplankton (Ecology, Biodiversity and Conservation). Cambridge: Cambridge University Press.
- REYNOLDS, CS., HUSZAR, VLM., KRUK, C., NASELLI-FLORES, L. and MELO, S. 2002. Towards a functional classification of the freshwater phytoplankton. *Journal of Plankton Research*, vol. 24, no. 5, p. 417-428. http://dx.doi.org/10.1093/ plankt/24.5.417
- RONDEL, C., ARFI, R., CORBIN, D., BIHAN, F., NDOUR, H. and LAZZARO, X. 2008. A cyanobacterial bloom prevents fish trophic cascades. *Freshwater Biology*, vol. 53, no. 4, p. 637-651. http:// dx.doi.org/10.1111/j.1365-2427.2007.01894.x
- SALAZAR-TORRES, GA. 2012. Respostas do fitoplâncton à ação de um peixe onívoro filtrador (tilápia do nilo) em um reservatório eutrófico tropical dominado por cianobactérias. Rio de Janeiro: Universidade Federal do Rio de Janeiro. 37 p. [Dissertação de Mestrado em Ciências Biológicas - Botânica].
- SARNELLE, O. 1992. Nutrient enrichment and grazer effects on phytoplankton in lakes. *Ecology*, vol. 73, no. 2, p. 551-560. http://dx.doi.org/10.2307/1940761
- SAS, H. 1989. Lake restoration by reduction of nutrient loading: expectations, experiences, extrapolations. St. Augustin: Academia Verlag Richarz.

- SCHAUS, MH. and VANNI, MJ. 2000. Effects of gizzard shad on phytoplankton and nutrient dynamics: role of sediment feeding and fish size. *Ecology*, vol. 81, p. 1701-1719. http://dx.doi.org/10.1890/0012-9658(2000)081[1701:EOGSOP]2.0.CO;2
- SCHEFFER, M. 2004. *Ecology of Shallow Lakes*. Springer: London. http://dx.doi.org/10.1007/978-1-4020-3154-0
- SCHIEMER, F. 1996. Significance of filter-feeding fish in tropical freshwater. In SCHIEMER, F. and BOLAND, KT., eds. *Perspectives in Tropical Limnology*. Amsterdam: SPB Academic Publishing. p. 65-76.
- SCHINDLER, DE., CARPENTER, SR., COTTINGHAM, KL., HE., X., HODGSON, JR., KITCHELL, JF. and SORANO, PA. 1996. Food web structure and littoral zone coupling to pelagic trophic cascades. In POLIS, GA. and WINEMILLER, KO., eds. *Food webs: integration of patterns and dynamics*. New York: Chapman and Hall. p. 96-105.
- SHAFIK, HM., VORÖS, L., PRÉSING, M., KVÁCS, A. and KOBOR, JA. 1997. Cylindrospermopsis raciborskii szaporodásának jellegzetessége zárt és folyamatos tenyészetekben (growth of Cylindrospermopsis raciborskii in batch and continuous cultures). Hidrológiai Közlöny, vol. 77, p. 17-18.
- SILVA, LHS. 1995. Fitoplâncton de um reservatório eutrófico (Lago Monte Alegre), Ribeirão Preto, São Paulo, Brasil. *Revista Brasileira de Biologia*, vol. 59, p. 281-303.
- SOARES, MCS., MARINHO, MM., HUSZAR, VLM., BRANCO, CWC. and AZEVEDO, SMFO. 2008. The effects of water retention time and watershed features on the limnology of two tropical reservoirs in Brazil. *Lakes & Reservoirs: Research and Management*, vol. 13, no., 4, p. 257-269. http:// dx.doi.org/10.1111/j.1440-1770.2008.00379.x
- STARLING, FLRM. 1993a. Análise experimental dos efeitos da tilápia do Congo (*Tilapia rendalli*) e carpa prateada (*Hypophthalmichthys molitrix*) sobre a estrutura da comunidade planctônica do Lago Paranoá, Brasília (DF). Acta Limnologica Brasiliensia, vol. 6, p. 144-156.
- STARLING, FLRM. 1993b. Control of eutrophication by silver carp (*Hypophthalmichthys molitrix*) in the tropical Paranoá Reservoir (Brasília, Brazil): a mesocosm experiment. *Hydrobiologia*, vol. 257, no. 3, p. 143-152. http://dx.doi.org/10.1007/BF00765007
- STARLING, FLRM. and LAZZARO, X. 1997. Experimental investigation of the feasibility of improving water quality by controlling exotic planktivore overpopulation in the eutrophic Paranoá Reservoir (Brasilia, Brazil). Verhandlungen der Internationalen Vereinigung für Theoretische und Angewandte Limnologie, vol. 26, p. 789-794.

- STARLING, FLRM., LAZZARO, X., CAVALCANTI, C. and MOREIRA, R. 2002. Contribution of omnivorous tilapia to eutrophication of a shallow tropical reservoir: evidence from a fish kill. *Freshwater Biology*, vol. 47, no. 12, p. 2443-2452. http://dx.doi. org/10.1046/j.1365-2427.2002.01013.x
- STARLING, FLRM. and ROCHA, AJA. 1990. Experimental study of the impacts of planktivorous fishes on plankton community and eutrophication of a tropical Brazilian reservoir. *Hydrobiologia*, vol. 200-201, no. 1, p. 581-591. http://dx.doi.org/10.1007/ BF02530375
- TEIXEIRA-DE MELLO, F., MEERHOFF, M., PEKCAN-HEKIM, Z. and JEPPESEN, E. 2009. Substantial differences in littoral fish community structure and dynamics in subtropical and temperate shallow lakes. *Freshwater Biolology*, vol. 54, no. 6, p. 1202-1215. http://dx.doi.org/10.1111/j.1365-2427.2009.02167.x
- TURKER, H., EVERSOLE, A. and BRUNE, D. 2003. Filtration of green algae and cyanobacteria by Nile tilapia, *Oreochromis niloticus*, in the partitioned aquaculture system. *Aquaculture*, vol. 215, no. 1-4, p. 93-101. http://dx.doi.org/10.1016/S0044-8486(02)00133-3
- UHELINGER, V. 1964. Étude statistique des méthodes de dénobrement planctonique. *Archives des Sciences, Société de Physique et d'Histoire Naturelle de Genève*, vol. 17, p. 121-123.
- UTERMÖHL, H. 1958. Zur Vervollkommung der quantitativen Phytoplankton-Methodik. *Mitteilungen der Internationalen Vereinigung für Theoretische und Angewandte Limnologie*, vol. 9, p. 1-38.
- VANNI, MJ. 1996. Nutrient transport and recycling by consumers in lake food webs: implications for algal communities. In POLIS, GA. and WINEMILLER, KO., eds. *Food Webs: Integration of Patterns and Dynamics*. New York:Chapman & Hall. p. 81-95.
- VANNI, MJ. and LAYNE, CD. 1997. Nutrient recycling and herbivory as mechanisms in the "top-down" effects of fish on algae in lakes. *Ecology*, vol. 78, p. 21-40.
- VOLLENWEIDER, RA. 1974. A Manual on Methods for Measuring Primary Production in Aquatic Environments. 2nd ed. Blackwell Scientific Publishing. (IBP Handbook, no. 12).
- ZHANG, X., XIE, P., HAO, L., GUO, NC., GON, YG., HU, XL., CHEN, J. and LIANG, GD. 2006. Effects of the phytoplanktivorous silver carp (*Hypophthalmichthy molitrixon*) on plankton and the hepatotoxic microcystins in an enclosure experiment in a eutrophic lake, Lake Shichahai in Beijing. *Aquaculture*, vol. 257, no. 1-4, p. 173-186. http:// dx.doi.org/10.1016/j.aquaculture.2006.03.018

2014, vol. 26, no. 4, p. 429-441

441

- ZENGEYA, TA. and MARSHALL, BE. 2007. Trophic interrelationships amongst cichlid fishes in a tropical African reservoir (Lake Chivero, Zimbabwe). *Hydrobiologia*, vol. 592, no. 1, p. 175-182. http:// dx.doi.org/10.1007/s10750-007-0790-7
- ZENGEYA, TA., BOOTH, AJ., BASTOS, ADS. and CHIMIMBA, CT. 2011. Trophic interrelationships between the exotic Nile tilapia, *Oreochromis niloticus*

and indigenous tilapiine cichlids in a subtropical African river system (Limpopo River, South Africa). *Environmental Biology of Fishes*, vol. 92, no. 4, p. 479-489. http://dx.doi.org/10.1007/s10641-011-9865-4

Received: 16 December 2013 Accepted: 27 November 2014